# **Starter Shingles**

Starter shingles save application time. They're designed to work specifically with different styles of CertainTeed shingles for consistent appearance and performance.



### Swiftstart

Metric starter shingle is designed specifically for use with Landmark Series shingles. Rather than cutting expensive field shingles to use as starters, you can save time and money by starting with Swiftstart.

- Code-compliant, meets minimum 2" headlap requirement for metric shingles; many competing products do not
- Each 18-piece bundle covers 116 linear feet
- Required to obtain enhanced warranty



## **High-Performance Starter**

For use with Grand Manor, Highland Slate and Hatteras shingles.

- "Hatteras" dual-sealant strips at bottom edge for 110 mph wind resistance
- Installation is a snap no need to cut tabs off expensive shingles
- Provides a straight factory-cut eave edge for a clean look
- Excellent as a rake edge for increased wind resistance
- Saves time and money
- Required for Hatteras wind warranty coverage

Specifications

- 10" x 36"" starter strip
- Dual-sealant strips CertaSeal™ Plus Modified Sealant
- Packed 34 pieces (102 linear feet) per bundle



## Presidential Starter

Required for Presidential Shake TL and Presidential Shake shingles.

- · Assures Class A fire rating
- Two layers of a straight factory-cut eave edge; staggered offset for maximum water tightness
- Easy to handle and apply
- Available in the entire Presidential TL and Presidential color line
- Saves time and money no need to remove tabs from expensive shingles

### Specifications

- 13-1/4" x 40" starter when applied
- Packed 22 pieces (36 linear feet of double-layer coverage) per bundle

# The Integrity Roof System



Waterproofing shingle underlayment prevents leaks from wind-driven rain and ice dams in vulnerable areas.



### Roofers' Select® or DiamondDeck®

High-performance underlayment provides a protective water-resistant layer over the roof deck and secondary barrier against leaks.



Starter shingles are designed to work specifically with each different type of CertainTeed shingle for maximum



High-quality shingles available in a wide variety of styles and colors, covered by the strongest warranty in the business. Flintlastic® roofing products are also available for flat roof areas.

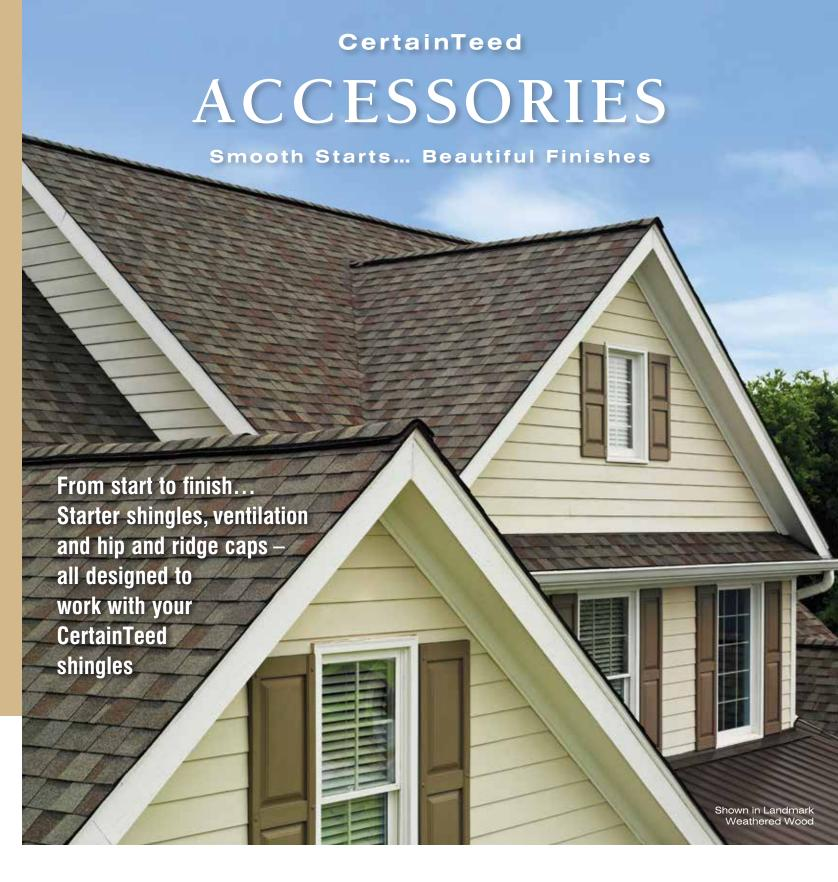


CertainTeed Ridge Vents combined with sufficient intake vents, such as CertainTeed Intake Vents, are the most effective ventilation system.



### Hip and Ridge Accessories

Accessory shingles are used to finish the hips and ridges of the roof and are designed to complement the appearance of CertainTeed shingles.





ROOFING • SIDING • TRIM • DECKING • RAILING • FENCE GYPSUM • CEILINGS • INSULATION

www.certainteed.com http://blog.certainteed.com

CertainTeed Corporation 20 Moores Road Malvern, PA 19355

Professional: 800-233-8990 Consumer: 800-782-8777

© 2016 CertainTeed Corporation, Printed in U.S.A.





# **Hip and Ridge Accessories**

Accessory shingles are used to finish the hips and ridges of your roof and carry the same warranty as the shingles they are applied over. There are a number of options designed to complement the appearance of CertainTeed shingles while providing the same level of protection and durability.



### Mountain Ridge

For use with Presidential Shake® TL. Presidential Shake®, Presidential Solaris®, Landmark® TL and Landmark® Series.

- Blended color and high-profile design
- 5-layer design
- Not available in all areas
- Specifications
- 8" Covers 24 linear feet
- 10" Covers 20 linear feet

Mountain Ridge Solaris also available to be used with Landmark Solaris.



### Cedar Crest

For use with Landmark Series, Presidential® Series, Highland Slate®, Independence® and Hatteras<sup>®</sup>. Also available in an impact resistant version to match Presidential Shake® Impact Resistant and Highland Slate® Impact Resistant shingles.

- This stylish, cost-effective, medium-profile ridge accessory will upgrade the appearance of any roof line with depth and dimension.
- A perfect frame for your artistry



## Shadow Ridge® Accessory

For use with Landmark TL. Landmark Series and Independence.

- Easy to separate into three individual pieces by folding along pre-cut lines (metric product separates into four individual pieces)
- Can be double-coursed to accent rooflines and enhance overall appearance
- Size and color vary by region

#### Specifications

- English 12" x 36", with 5" exposure: covers 30 linear feet per bundle
- Metric 13-1/4" x 39-3/8", with 5-5/8" exposure; covers 45 linear feet per bundle
- Algae-resistant



## Solaris® Hip and Ridge

- For use with Landmark Solaris® Gold, Landmark Solaris® Platinum and Presidential Solaris®
- Also available in an impact resistant version

### **Specifications**

• Covers 33.75 lineal feet or 45 lineal feet depending on manufacturing facility



## Shangle Ridge Accessory

For use with Grand Manor®, Carriage House® and Highland Slate.

Two full layers for full protection and dimensional appearance

### **Specifications**

- Covers 10 linear feet per box
- 12" width for application over standard ridge vents
- 8" exposure
- Algae-resistant

## NorthGate® Hip and Ridge

• For use with NorthGate®


#### **Specifications**

• Covers 33.75 lineal feet or 45 lineal feet depending on manufacturing facility

# **Ventilation**

Attic ventilation is an important element of a home's design and construction. Effective attic ventilation helps prevent attic heat buildup, humidity and ice-dams by continuously moving air along the underside of the roof.

CertainTeed® Ridge Vents combined with sufficient intake vents, such as CertainTeed Intake Vent, are the most efficient and effective systems you can install.



## **Ridge Vents**

CertainTeed Ridge Vents install on the peak of the roof, allowing exhaust ventilation all along the roofline. Less than an inch in height, these molded, high-impact copolymer shingle-over any of CertainTeed's ridge vents permit capping of the ridge with shingles like the rest of the roof or with enhanced ridge and cap shingles.


- 7" filtered Class A fire rated
- 9" filtered
- 9" filtered Class A fire rated
- 12" filtered or unfiltered

#### **Features**

- to deflect wind and weather over the vent to help protect the attic from rain and snow infiltration. The external baffle creates low pressure over the vent openings to "pull" air from the attic
- Easy installation has pre-printed slot guides for truss or ridge pole construction. Pre-drilled nail holes are designed to assure proper nailing
- CertainTeed Ridge Vent is pre-formed to a 4/12 pitch, and fits pitches from 3/12 to 16/12
- Limited Lifetime Warranty and 5-Year SureStart™ Protection

#### **Benefits**

- Designed with an external baffle
  Works year-round to ventilate
  - Provides evenly distributed ventilation along the entire underside of the roof
  - Slim design for visual appeal
  - Provides a higher volume of airflow per square foot of attic area than any other fixed-vent system
  - Design maximizes airflow across the entire underside of roof sheathing
  - Changes in wind direction have no significant effect on vent performance



## **Rolled Ridge Vent**

Independent research and testing have demonstrated that the best performing ridge vent, in terms of airflow and weather protection, is an externally baffled ridge vent. We've taken that technology and incorporated it into our ridge vents


Filtered and Unfiltered

#### Features

- to deflect wind and weather over the vent to help protect the attic from rain and snow infiltration. The external baffle creates low pressure over the vent openings to "pull" air from the attic
- Built-in ventilating weather tight end plugs flexes for different roof pitches and protects roof decking
- CertainTeed Ridge Vent fits pitches from 3/12 to 12/12
- Limited Lifetime Warranty and 5-Year SureStart™ Protection

#### **Benefits**

- Designed with an external baffle
  Fast and easy installation internal ribbing adds rigidity to make the vent nail gun friendly. Roll it out and nail it down
  - Prevents the premature deterioration of shingles and other roofing materials caused by inadequate ventilation
  - Meets typical roof shingle warranty ventilation requirements



### Intake Vent

CertainTeed Intake Vent provides proper intake ventilation for homes with little or no overhang. It's a roof-top installed, shingle-over intake vent that can be used to supplement existing soffit or under eave vents as well.

- Designed with internal baffles and drainage system along with an internal weather filter which provides three levels of weather protection
- CertainTeed Intake Vent has a minimum 3/12 roof pitch with no maximum
- Limited Lifetime Warranty and 5-Year SureStart™ Protection • 3/4" low profile helps it blend in

- Easily installs on the roof's edge Roof-top installation eliminates
- Located tabs on the underside of the CertainTeed Intake Vent assist with positioning the vent

overhead with soffits and

Co-polymer construction

over the slot



### **Slant Back Static Roof Vents**

Available in aluminum, galvanized and plastic, these slant back vents are an excellent performer against weather infiltration, especially on steep slope roofs. Our one piece construction reduces the possibility of leaks as well as reduces any chance of the unit coming apart.

#### **Features**

with the roof

- Base and collar designed as one Large flange for easy piece of material where others are rolled formed together
- Fits roof pitches from 3/12 to 12/12
- · Available in 8" and 9" diameter of opening

- installation
- Helps extend your roof

